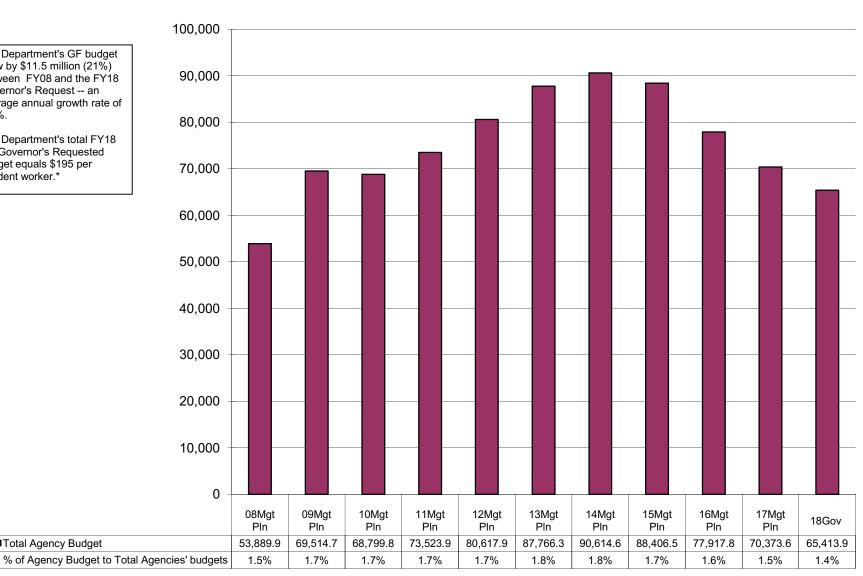


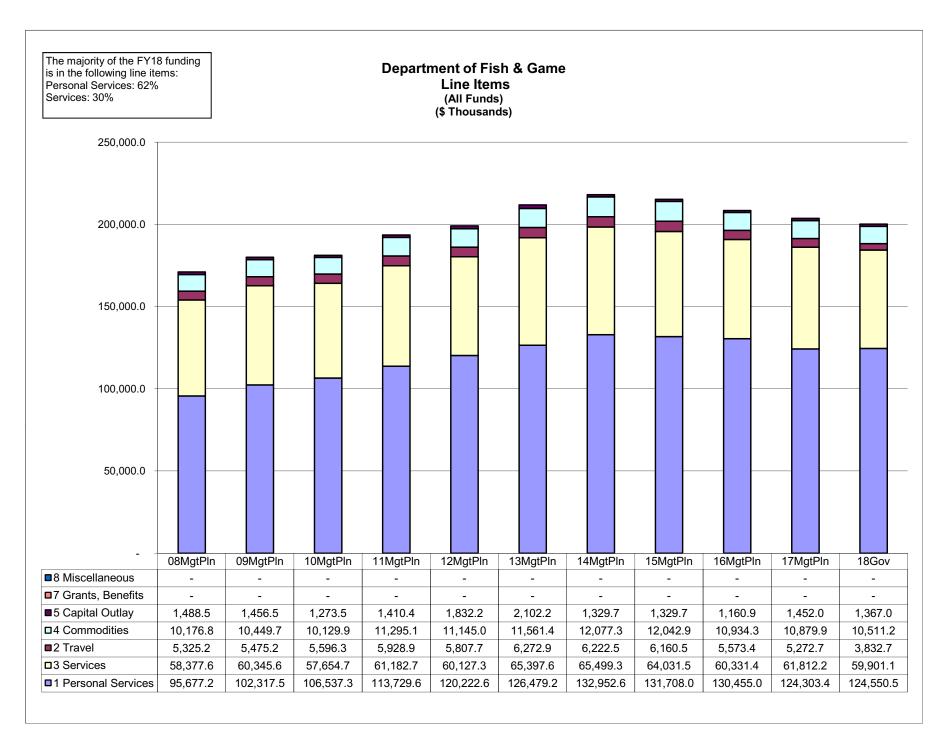
The Department's GF budget grew by \$11.5 million (21%) between FY08 and the FY18 Governor's Request -- an average annual growth rate of 2.0%.

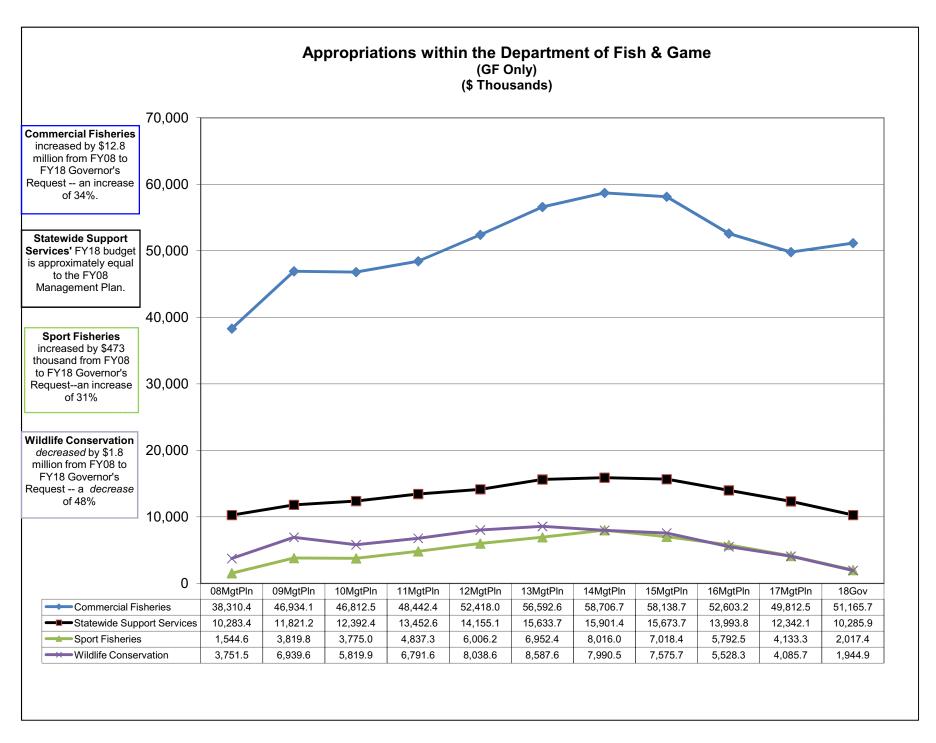
The Department's total FY18 GF Governor's Requested budget equals \$195 per resident worker.\*

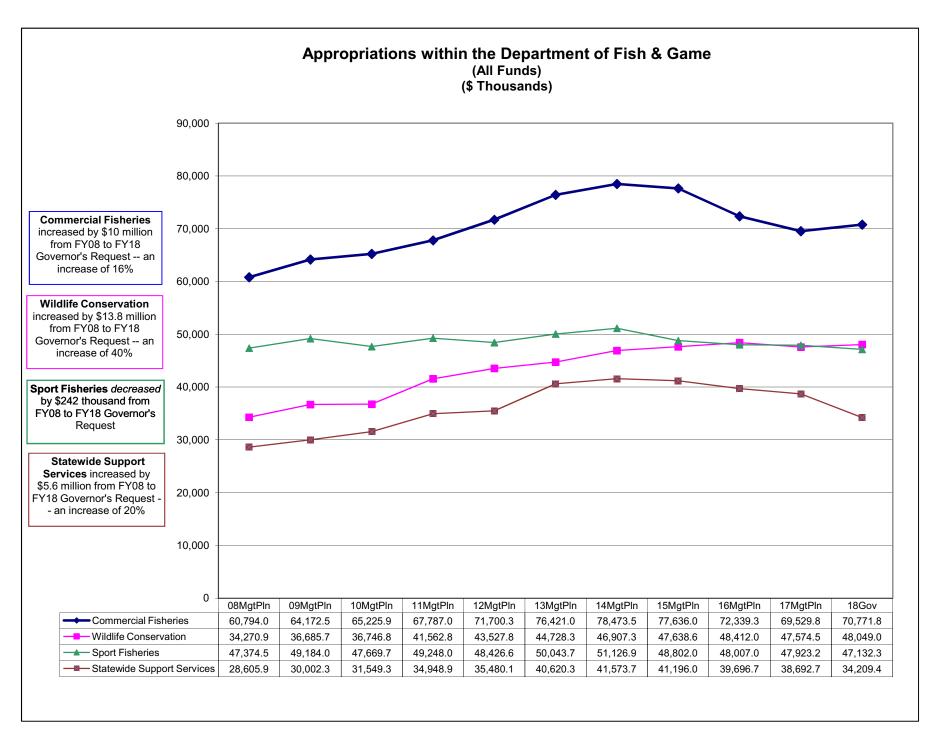
■Total Agency Budget

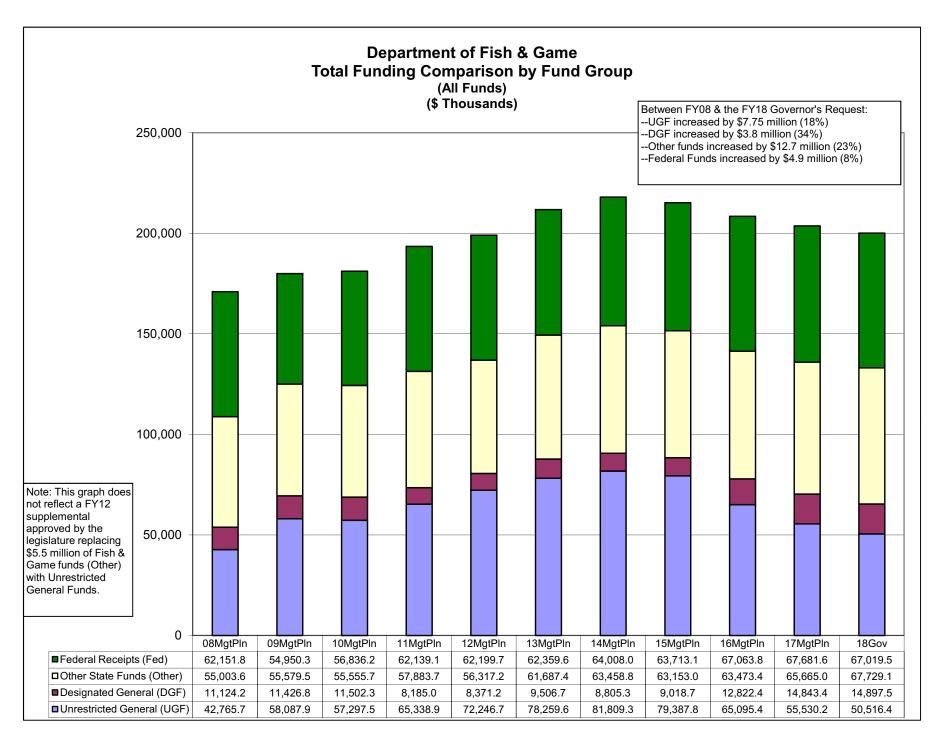


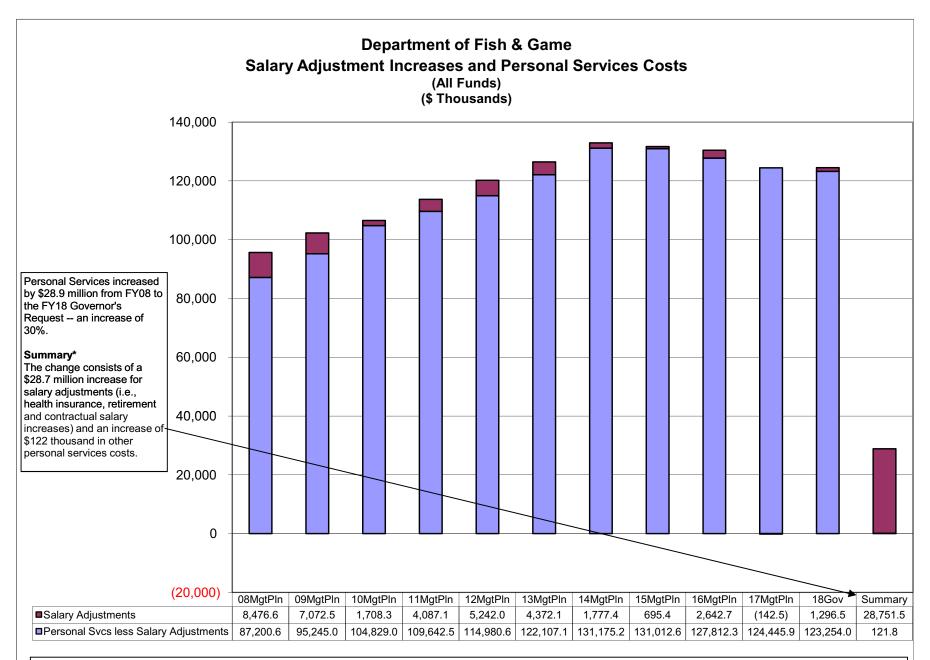
\* According to the Department of Labor, there were 334,628 resident workers in Alaska in 2014.



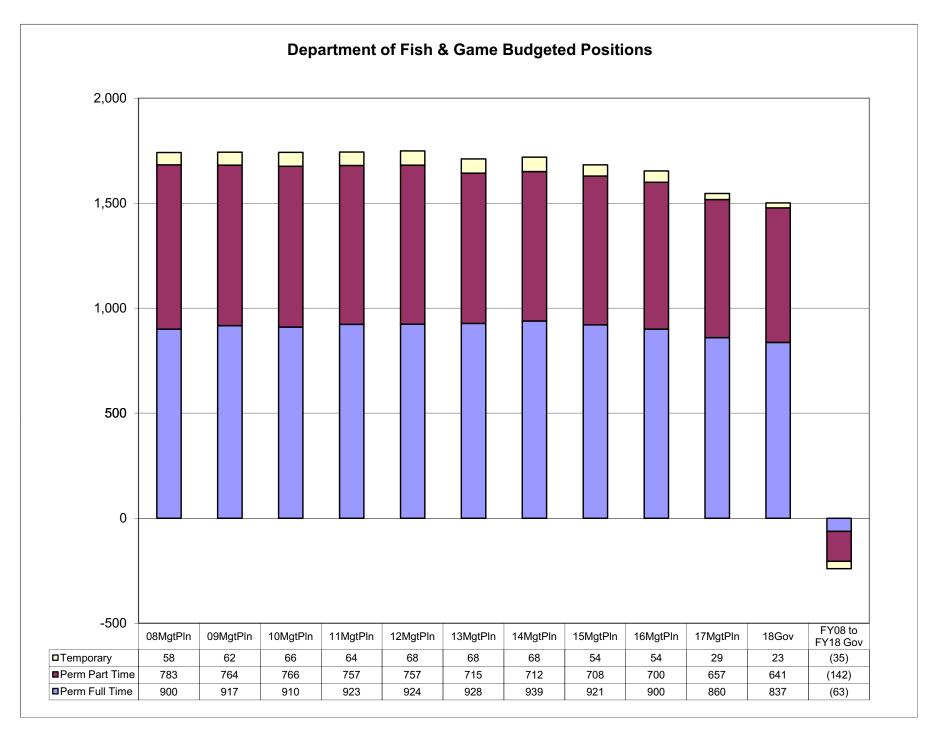








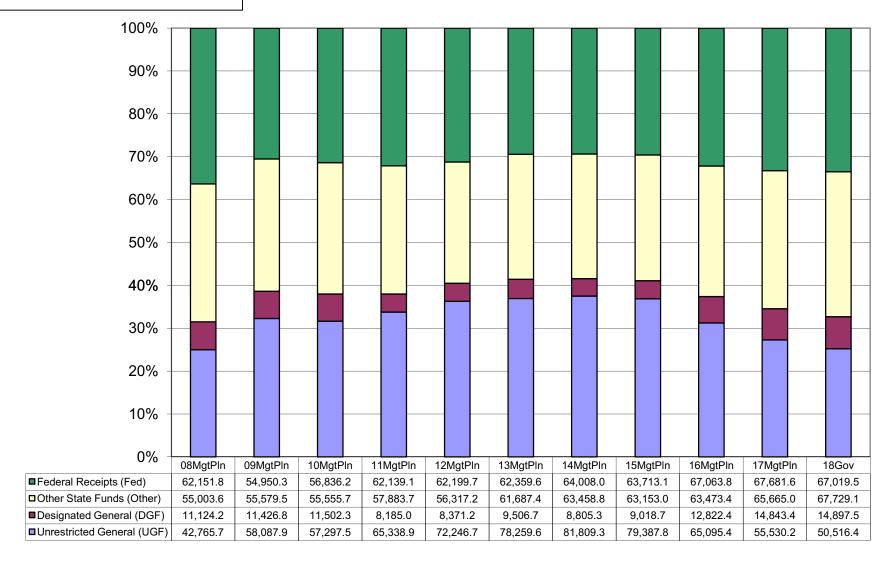
<sup>\*</sup> Changes in the personal services line from FY08 to FY18 Governor's Request are segregated into two parts: (1) base increases (primarily due to contractual negotiations, retirement increases, and health inurance increases), and (2) other personal services increases such as transfers between line items or increases from new positions. The final column sums the two types of changes during the period.



### Department of Fish & Game Percent of the Total Department's Budget by Fund Group

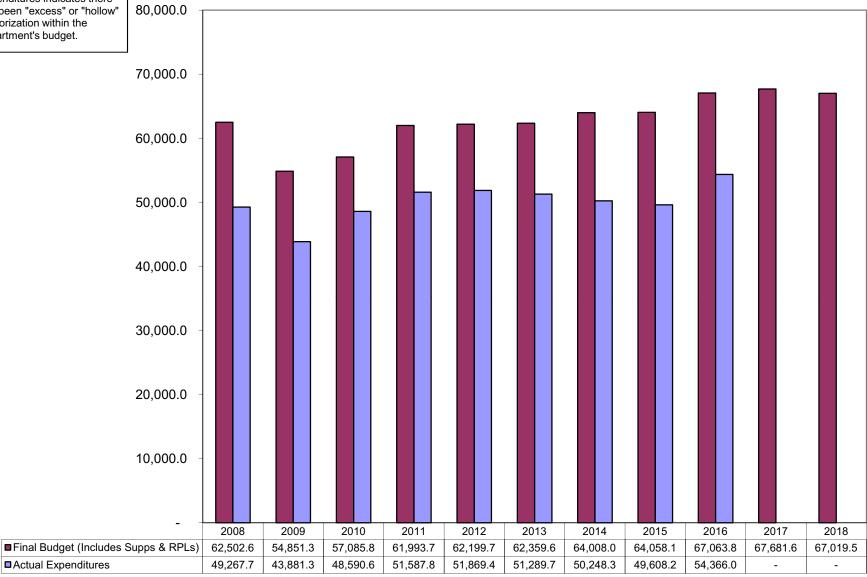
The percentage of general funds (UGF & DGF) in the Department of Fish & Game's budget was 33% in FY08 and is 32% in the FY18 Governor's Request.

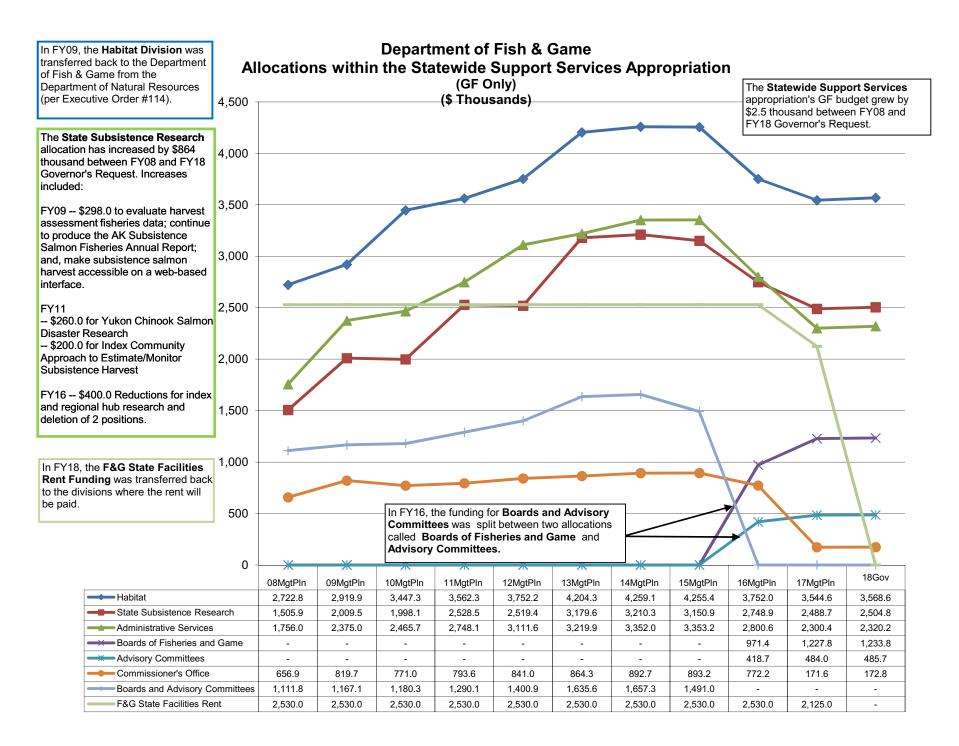
(All Funds) (\$ Thousands)



Federal authorization has remained fairly level from FY08-FY18 Governor's Request. However, the comparison between Final Budget and Actual Expenditures indicates there has been "excess" or "hollow" authorization within the department's budget.

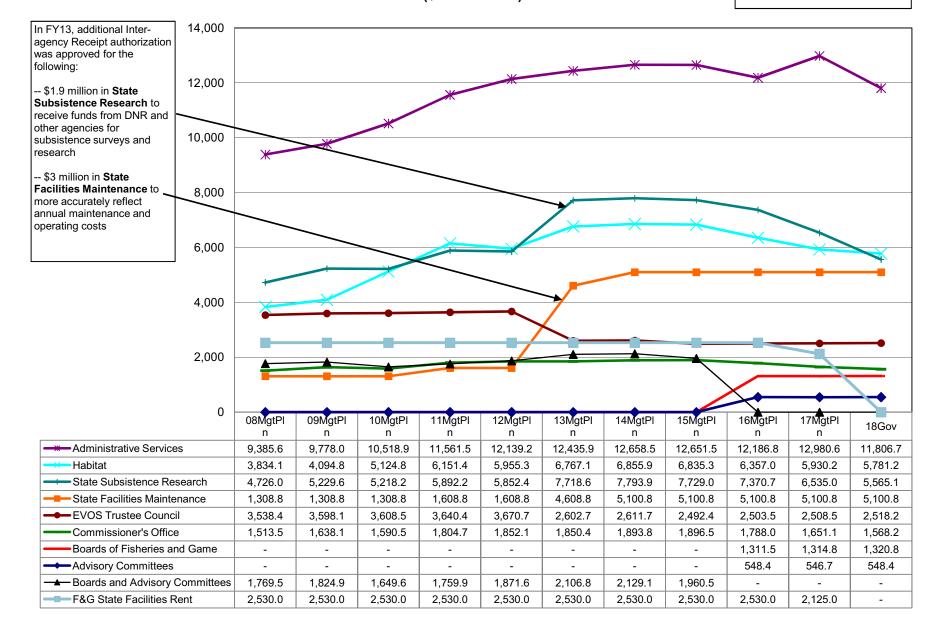
#### Department of Fish & Game Federal Funds Comparison - Final Authorized Budget to Actuals (\$ Thousands)





# Department of Fish & Game Allocations within the Statewide Support Services Appropriation (All Funds) (\$ Thousands)

The Statewide Support Services budget grew by \$5.6 million between FY08 and FY18 Governor's Request -- an increase of 20%.



#### **Department of Fish & Game Allocations within the Commercial Fisheries Appropriation** (GF Only) (\$ Thousands)

The Commercial Fisheries GF budget grew by \$12.8 million between FY08 and FY18 Governor's Request -- an increase of 34%.

#### **Special Projects** --FY13-- \$550.0 GF/PR to allow for

the pass-through of dive tax assessment revenue. -- FY14: GF/PR for dive tax assessments was removed from the budget because language appropriates the dive fishery assessment directly from the general fund to the Department as pass-through to the qualified regional dive fishery developmet association.

--FY15 : \$2.4 million UGF was transferred to the Headquarters and Regional Fisheries Management allocations. -- FY16: Projects (and funding) were transferred to other Comm

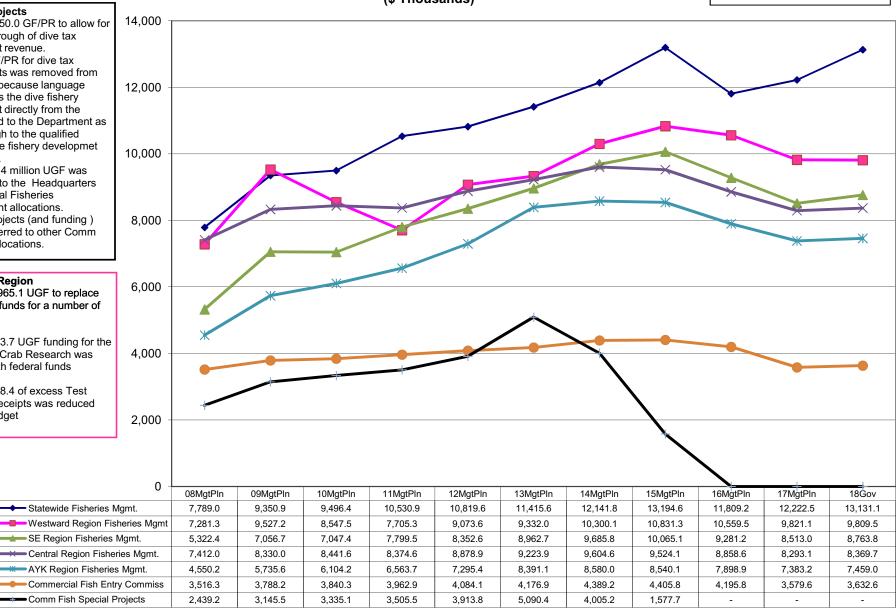
#### **Westward Region**

Fisheries allocations.

FY09 -- \$1,965.1 UGF to replace lost federal funds for a number of projects:

FY10 -- \$793.7 UGF funding for the Bering Sea Crab Research was replaced with federal funds

FY11 -- \$618.4 of excess Test Fisheries Receipts was reduced from the budget



#### **Department of Fish & Game Allocations within the Commercial Fisheries Appropriation** (All Funds) (\$ Thousands)

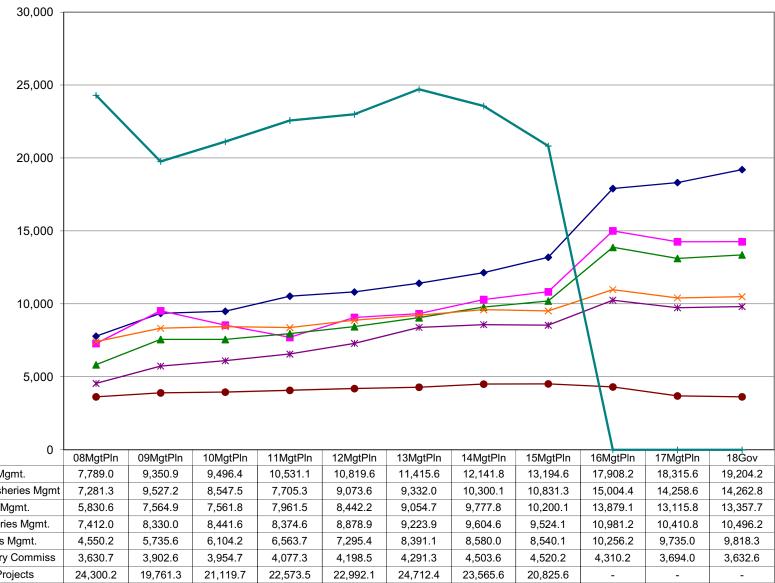
The Commercial Fisheries budget grew by \$9.9 million between FY08 and FY18 Governor's Request -- an increase of 16%.

#### **CF Special Projects**

FY08 -- Reduced \$1,306.9 in excess Federal, Inter-agency and CIP Receipts authorization

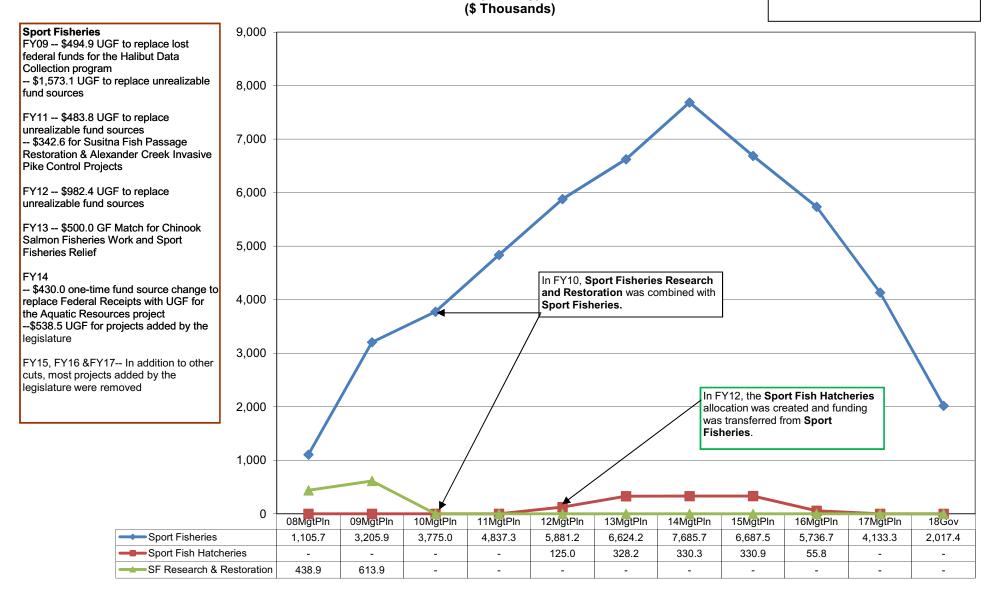
FY09 -- Reduced \$5.2 million Federal Receipt authority due to loss of grant funding. General fund projects totaling \$5.2 million were replaced within the regional allocations.

FY16 -- Projects (and funding) were transferred to other Comm Fisheries allocations.



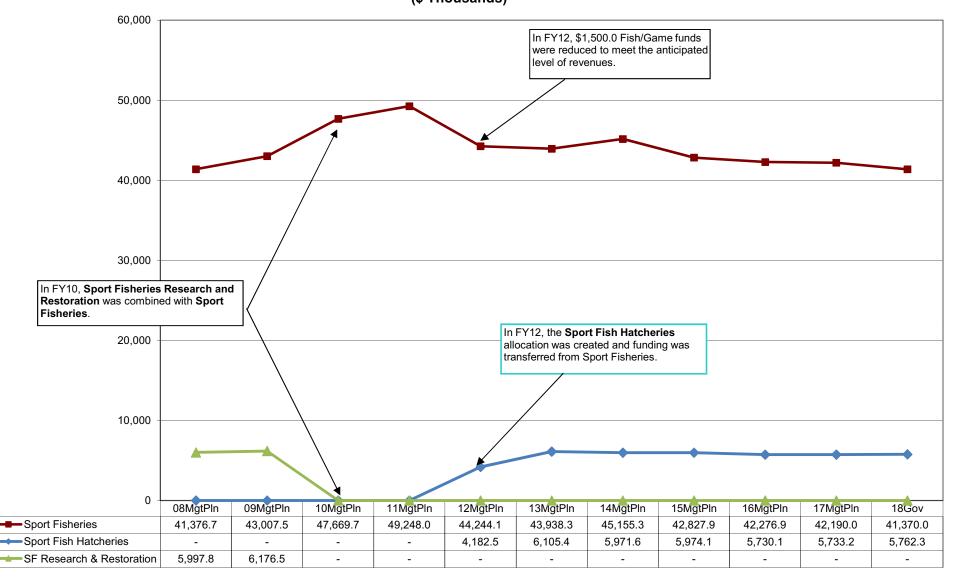
#### Department of Fish & Game Allocations within the Sport Fisheries Appropriation (GF Only)

The **Sport Fisheries** GF budget grew by \$473 thousand between FY08 and FY18 Governor's Request--an increase of 31%.




# Department of Fish & Game Allocations within the Sport Fisheries Appropriation (All Funds) (\$ Thousands)

The **Sport Fisheries** budget *decreased* by \$242 thousand between FY08 and the FY18 Governor's Request



#### **Department of Fish & Game** Allocations within the Wildlife Conservation Appropriation (GF Only) (\$ Thousands)

The Wildlife Conservation GF budget decreased by \$1.7 million between FY08 andt he FY18 Governor's Request -- a decrease of 47%.



IV Leadership Positions -- \$300.0 UGF for 2 Feasibility Assessments in 15A & 15C -- \$130.0 UGF for a Bear Removal Program on the North -- \$80.0 to Collar 50 Moose and Complete Population Estimation

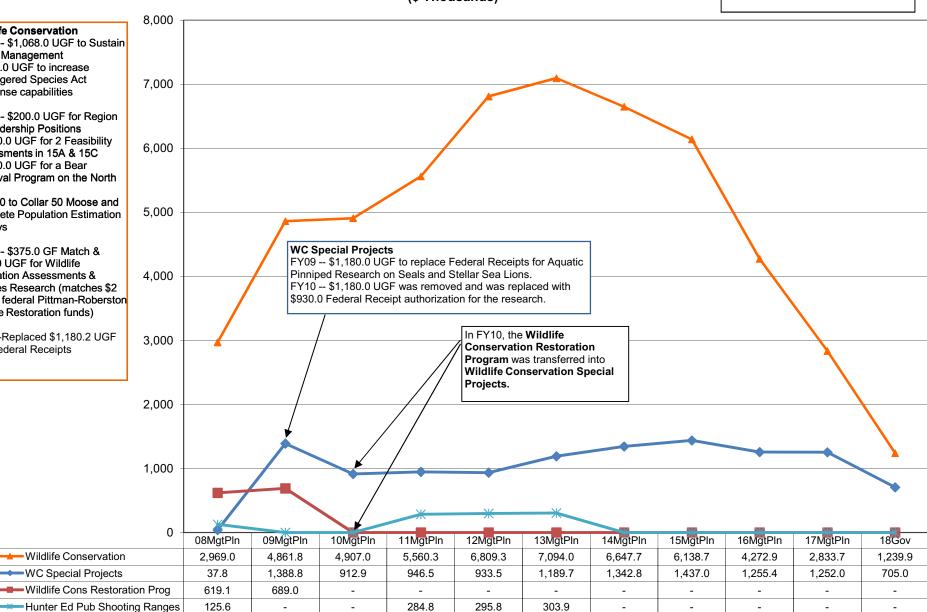
Surveys

FY14 -- \$375.0 GF Match & \$125.0 UGF for Wildlife Population Assessments & Species Research (matches \$2 million federal Pittman-Roberston Wildlife Restoration funds)

FY16--Replaced \$1,180.2 UGF with Federal Receipts

Wildlife Conservation

WC Special Projects



### Department of Fish & Game Allocations within the Wildlife Conservation Appropriation (All Funds)

The **Wildlife Conservation** budget has increased by \$13.8 million from FY08 to the FY18 Governor's Request -- an increase of 40%.

